

ELECTRONIC CASH REGISTER


TK-2300 TK-2700

OPERATION MANUAL









CASIO.

1 Loadir	ng Receipt and Journal Paper	······································
1-1	Removing Paper Rolls	1
	Receipt Paper	1
	Journal Paper	1
1-2	Loading Paper Rolls	
	Receipt Paper	2
	Journal Paper	2
O Boforo	Starting	,
	Long PLUs and Short PLUs	
2-1	Short PLUs	
	Long PLUs	
0.0	Errors	
2-2		
2-3	Rechargeable Batteries	
2-4	Daily Register Operations	4
3 Basic	Registrations	5
3-1	Assigning a Clerk	
٠.	Clerk Button	
	Clerk Secret Number	
3-2	Displaying the Time and Date	
3-3	Making Change	
3-4	Single Items and Cash Tenders	
J-4	Department Items	
	Exceeding the Maximum Amount Limit	
	Exceeding the Low Digit Limit	
	Ftat-Long PLU Items	
	Flat-Long PLU Price Override	
	PLU Items	9
	SubDepartment Items	9
	Random PLU Code Items (Long PLU Only)	9
3-5	Repeating Identical Items	10
	Department Items	10
	Flat-Long PLU Items	
	Flat-Long PLU Price Override	
	PLU Items	
	Sub-Department Items	
	Random PLU Code Items (Long PLUs Only)	
3-6	Mixed Departments and PLUs	
3-7	Subtraction	
	Amount Reduction	
	Discount for Item and Subtotal	
3-8	Multiplication	
	Department Items	
	Flat-Long PLU Items	
	PLU Items	
	Sub-Department Items	
	Random PLU Code Items (Long PLUs Only)	1/

	Split Sales of Packaged Items	17
	Measurement Extension for Sub-Department Item	
	Measurement Extension for Random PLU Code Item (Long PLUs Only)	
3-9	Taxable Transactions	
	Tax Table 1 and Tax Table 2	
	Manual Tax and Tax Shift	
	Rate Tax	
	VAT Calculations	
	Tax Exemption	
3-10	Other Payment Media	22
	Check Payments	22
	Cashing Checks	
	Charge Tender	
	Credit Card Tender	
	Mixed Tender	
3-11	Switching Between REG 1 and REG 2	
3-12	Corrections	
	Correction of Last Item Registered	
	Correction of a Specific Item	
	Cancellation of All Items Registered	
3-13	Validation Slip Printing	
3-14	Non-Sales Transactions	
	Received on Account	
	Paid Outs	
	Pick Ups	
3-15	Refunds	28
	Using the RF Mode	28
	To change from the Refund Mode to the Reg Minus Mode To change from the Reg Minus Mode to the Refund Mode	29
	Reg Minus Mode	29
	Normal Refund Transaction Subtraction and Discounts	30
	Refund Mode	
	Normal Refund Transaction	
	Subtraction and Discounts	
	Refunds in the Reg 1 and Reg 2 Modes	
4 Advar	nced Registration Functions	32
4-1	Stock Check Operation	32
	Stock Warning Indicators	32
4-2	Clerk (Cashier) Interrupt Function	32
4-3	Registering Loan Amounts	34
4-4	Single Item Cash Sales	34
4-5	Shifting Menus (TK-2300)	35
4-6	Shifting Menus (TK-2700)	36
4-7	Addition	37
	Additional Charge	37
	Premium for Item and Subtotal	38

4-8	Coupon Transactions	
	Coupon Registration Using the Coupon Key	
	Coupon Registration Using the Coupon 2 Key	
4-9	Registering the Second Unit Price	41
4-10	Preset Tender Amounts	42
4-11	Bottle Link Operation (Long PLU Only)	43
4-12	Bottle Returns	44
	Linked Bottle Return Key (Long PLU Only)	
	Bottle Return Key	44
4-13	Arrangement Key Registrations	45
4-14	Set Menus	
	Set Menus Using PLU Numbers (Long PLUs Only)	
	Set Menus Using Flat-Long PLU Keys	
4-15	Tips	47
4-16	Inputting the Number of Customers	
4-17	Multiple Item Totaling Function	
	Text Recall Function	
4-18	Recalled Text	
	Foreign Currency Registration	
4-19	Conversion of a foreign currency to the local currency	
	Partial amount tender in a foreign currency	
	Full amount tender in a foreign currency	
4.90	Temporarily Releasing Compulsories	
4-20		
	Total Direct Connection	
4-21	Text Print Function	
4-21 4-22	Printing Slips	53
	Printing Slips	53 53
	Printing Slips	53 53 53
	Printing Slips	53 53 54 54
	Printing Slips	53 53 54 54
4-22	Printing Slips Slip Printer Memory Printing Slips To perform alternate slip printing To perform auto batch printing Food Stamps No Change Due	53 53 54 54
4-22	Printing Slips	53 53 54 54 55
4-22	Printing Slips	53 53 54 55 55
4-22	Printing Slips	53 53 54 55 55 55
4-22 4-23	Printing Slips Slip Printer Memory Printing Slips To perform alternate slip printing To perform auto batch printing Food Stamps No Change Due Food Stamp Status Shift Mixed Food Stamp/Cash Change Food Stamp Transaction Cash Transaction	53 53 54 55 55 55 55
4-22	Printing Slips Slip Printer Memory Printing Slips To perform alternate slip printing To perform auto batch printing Food Stamps No Change Due Food Stamp Status Shift Mixed Food Stamp/Cash Change Food Stamp Transaction Cash Transaction Food Stamps (Illinois Rules)	5354555555555658
4-22 4-23	Printing Slips Slip Printer Memory Printing Slips To perform alternate slip printing To perform auto batch printing Food Stamps No Change Due Food Stamp Status Shift Mixed Food Stamp/Cash Change Food Stamp Transaction Cash Transaction	5354555555565858
4-22 4-23	Printing Slips Slip Printer Memory Printing Slips To perform alternate slip printing To perform auto batch printing Food Stamps No Change Due Food Stamp Status Shift Mixed Food Stamp/Cash Change Food Stamp Transaction Cash Transaction Food Stamps (illinois Rules) No Change Due Food Stamp Status Shift Mixed Food Stamp Status Shift No Change Due Food Stamp Status Shift No Change Due Food Stamp Status Shift Mixed Food Stamp Status Shift Mixed Food Stamp/Cash Change	53535455555658585858
4-22 4-23	Printing Slips Slip Printer Memory Printing Slips To perform alternate slip printing To perform auto batch printing Food Stamps No Change Due Food Stamp Status Shift Mixed Food Stamp/Cash Change Food Stamp Transaction Cash Transaction Cash Transaction Food Stamps (Illinois Rules) No Change Due Food Stamp Status Shift Mixed Food Stamp/Cash Change Food Stamp Transaction	5353545555565858585858
4-22 4-23	Printing Slips Slip Printer Memory Printing Slips To perform alternate slip printing To perform auto batch printing Food Stamps No Change Due Food Stamp Status Shift Mixed Food Stamp/Cash Change Food Stamp Transaction Cash Transaction Food Stamps (Illinois Rules) No Change Due Food Stamp Status Shift Mixed Food Stamp/Cash Change Food Stamp Status Shift Mixed Food Stamp/Cash Change Food Stamp Status Shift Mixed Food Stamp/Cash Change Food Stamp Transaction Cash Transaction	53535455555658585858606062
4-22 4-23	Printing Slips Slip Printer Memory Printing Slips To perform alternate slip printing To perform auto batch printing Food Stamps No Change Due Food Stamp Status Shift Mixed Food Stamp/Cash Change Food Stamp Transaction Cash Transaction Cash Transaction Food Stamps (Illinois Rules) No Change Due Food Stamp Status Shift Mixed Food Stamp/Cash Change Food Stamp Transaction	53535455555658585858606062
4-22 4-23	Printing Slips Slip Printer Memory Printing Slips To perform alternate slip printing To perform auto batch printing Food Stamps No Change Due Food Stamp Status Shift Mixed Food Stamp/Cash Change Food Stamp Transaction Cash Transaction Food Stamps (Illinois Rules) No Change Due Food Stamp Status Shift Mixed Food Stamp/Cash Change Food Stamp Status Shift Mixed Food Stamp Status Shift Mixed Food Stamp/Cash Change Food Stamp Transaction Food Stamp Transaction Cash Transaction Food Stamp Transaction Cash Transaction Food Stamp Transaction Food Stamp Transaction	5353545555565858585860606262
4-22 4-23	Printing Slips Slip Printer Memory Printing Slips To perform alternate slip printing To perform auto batch printing Food Stamps No Change Due Food Stamp Status Shift Mixed Food Stamp/Cash Change Food Stamp Transaction Cash Transaction Cash Transaction Food Stamps (illinois Rules) No Change Due Food Stamp Status Shift Mixed Food Stamp/Cash Change Food Stamps (illinois Rules) No Change Due Food Stamp Transaction Cash Transaction Cash Transaction Cash Transaction Cash Transaction Cash Transaction Food Stamp + Taxable 1 and Taxable 2 Method 1 Method 2 Gas Departments	535354555556585858586062626263
4-23 4-24	Printing Slips Slip Printer Memory Printing Slips To perform alternate slip printing To perform auto batch printing Food Stamps No Change Due Food Stamp Status Shift Mixed Food Stamp/Cash Change Food Stamp Transaction Cash Transaction Cash Transaction Food Stamps (illinois Rules) No Change Due Food Stamp Status Shift Mixed Food Stamp/Cash Change Food Stamp Status Shift Mixed Food Stamp/Cash Change Food Stamp Transaction Cash Transaction Food Stamp Transaction Cash Transaction Cash Transaction Food Stamp Transaction Food Stamp Transaction Cash Transaction Food Stamp Transaction Food Sta	53535455555658585858606262626262
4-23 4-24	Printing Slips Slip Printer Memory Printing Slips To perform alternate slip printing To perform auto batch printing Food Stamps No Change Due Food Stamp Status Shift Mixed Food Stamp/Cash Change Food Stamp Transaction Cash Transaction Food Stamps (illinois Rules) No Change Due Food Stamps Status Shift Mixed Food Stamp/Cash Change Food Stamps Teansaction Cash Transaction Food Stamp Teansaction Food Stamp Status Shift Mixed Food Stamp/Cash Change Food Stamp Transaction Cash Transaction Cash Transaction Food Stamp + Taxable 1 and Taxable 2 Method 1 Method 2 Gas Departments Basic Registration Calculation of Discounts	53535455555658585860606262626262626364
4-23 4-24	Printing Slips Slip Printer Memory Printing Slips To perform alternate slip printing To perform auto batch printing Food Stamps No Change Due Food Stamp Status Shift Mixed Food Stamp/Cash Change Food Stamp Transaction Cash Transaction Food Stamps (illinois Rules) No Change Due Food Stamp Status Shift Mixed Food Stamp/Cash Change Food Stamp Status Shift Mixed Food Stamp/Cash Change Food Stamp Transaction Food Stamp Status Shift Mixed Food Stamp/Cash Change Food Stamp Transaction Cash Transaction Cash Transaction Cash Transaction Food Stamp + Taxable 1 and Taxable 2 Method 1 Method 2 Gas Departments Basic Registration Calculation of Discounts Discount Subtotal Key Operation	53535455555658585860626262636464
4-23 4-24	Printing Slips Slip Printer Memory Printing Slips To perform alternate slip printing To perform auto batch printing Food Stamps No Change Due Food Stamp Status Shift Mixed Food Stamp/Cash Change Food Stamp Transaction Cash Transaction Food Stamps (illinois Rules) No Change Due Food Stamps Status Shift Mixed Food Stamp/Cash Change Food Stamps Teansaction Cash Transaction Food Stamp Teansaction Food Stamp Status Shift Mixed Food Stamp/Cash Change Food Stamp Transaction Cash Transaction Cash Transaction Food Stamp + Taxable 1 and Taxable 2 Method 1 Method 2 Gas Departments Basic Registration Calculation of Discounts	535354555556585858606262626262646464

4-26	Check Tracking Systems	6
	Check Tracking System (TK-2300/TK-2700)	6
	Opening a Check	
	Adding to a Check	
	New/Old Check Key Operation	
4-27	New Balance and Previous Balance	7
	How the New Balance Totalizer works	7
	Non-Taxable Transactions	72
	First Transaction	
	Second Transaction	
	Taxable Transaction — 1	
	Second Transaction	
	Taxable Transaction — 2	
	First Transaction	74
	Second Transaction	
	Taxable Transaction — 3	
	First Transaction Second Transaction	
4-28	Registrations that Move the Decimal Point	
4-20	negistrations that wove the Decimal Foint	/5
5 Read	and Reset Reports	76
5-1	Daily Sales Data READ (X1 Mode)	76
	To prepare for daily sales data read	76
5-2	Resetting Daily Sales Data (Z1 Mode)	77
	To prepare for daily sales data reset	77
5-3	Periodic Sales Read and Reset (X2/Z2 Mode)	77
	To prepare for periodic sales data read and reset	78
5-4	Issuing Reports	78
	Read and Reset Reports	78
	Programmability	78
	Issuing Reports	79
	Individual Read Reports	79
	Individual Department	
	Individual Short PLU	
	Individual Long PLU	
	Individual Group	
	Individual Clerk Open Check	
	Individual Open Check	_
	Individual Read/Reset Reports	
	PLU Range Read/Reset Reports	
	PLU Daily Sales Range	
	PLU Periodic Sales Range	
	Long PLU Stock Range	
	Individual Totalizer Reports	83
	To issue daily sales reset reports	83
	To issue periodic sales read/reset reports	·····83
	Financial Report	84
	Batch Report Issuance for Report Groups	84
	To batch issue reports	·····.84
	Example Report Printouts	

P For II	the Manager	
6-1	Manager Control Mode (X1 Mode) Entering the Manager Control Mode	
6.0	Assigning Drawers for Each Clerk	
6-2	Stock Quantity Maintenance (Long PLUs Only)	
6-3	To add to the actual stock quantity of a Long PLU	
	To subtract from the actual stock quantity of a Long PLU	
	To add to the actual stock quantity of a Flat-Long PLU	
	To subtract from the actual stock quantity of a Flat-Long PLU	
	Program 1 Programming	
6-4	To enter the Program 1 Mode	
	To exit the Program 1 Mode	
6-5	Cashier Assignment	
	To link clerk buttons to interrupt buffers	
	To link clerk secret numbers to interrupt buffers	
	To link clerk secret numbers to Clerk Secret Number keys	
7 Gene	eral Guide	94
7-1	Mode Switch and Keys	95
	Mode Switch	
	MODE Control Keys	96
	United States/Canada/U.K. Other Areas	9696
7-2	Keyboard and Keys	
	TK-2300 Micro-Touch Keyboard	97
	Changing Menu Sheets	97
	TK-2700	97
	United States and Canada Other Areas	98
	Changing Menu Sheets	98
	Numeric Keys	98
	Department Keys	98
	Flat-Long PLU Keys	98
	Function Keys	98
7-3	Displays	104
	Operator Display	104
	United States and Canada Other Areas	
	Other Areas	
	Printer	
7-4	Journal	
	Receipts	
	Receipt ON/OFF Switch Post-Finalization Receipts	106
	Validation	107
	Item Validation	107
	Subtotal Validation Total Amount Validation	108
	Paper Feed Keys	
	Printer Key	
	Time Ney	

	Caring for the Printer	108
	Stamp Ink Replenishment	108
	Replacing the Ink Ribbon Cassette	109
7-5	Cash Drawer	109
	Connecting the drawer	109
8 Slip F	Printer	111
8-1	SP-1100 Slip Printer (Option)	
	Programmability	111
	Guest Checks	
	Personal Check Endorsement	
	Check Print	112
	Slip Printer Validation	
9 Troub	eshooting	114
10 Error	Messages	115
11 Memo	pry Protection Battery	117
12 Optior	ns	118
I3 Specif	fications	119

This is a "Table of Contents preview" for quality assurance

The full manual can be purchased from our store:

https://the-checkout-tech.com/manuals/casio/TK-2300 and TK-2700 users manual.html

And our free Online Keysheet maker:

https://the-checkout-tech.com/Cash-Register-Keysheet-Creator/

HTTPS://THE-CHECKOUT-TECH.COM